

## University College Dublin (Belfield Campus)

Commuting Survey 2015\*







Population 3,500 Faculty, staff 26,500 Students



The total population has been steadily increasing over the past 10 years from approximately 22,000 to the present 30,000

peak arrival period

#### Modes of Transport













Students



### Arrival & Departure Times

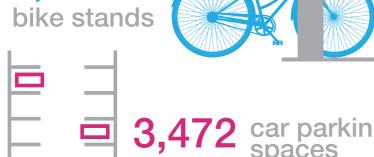


peak departure period



#### Belfield Commuting Infrastructure

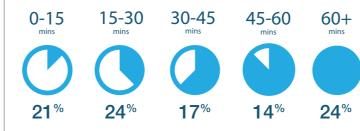
4,032



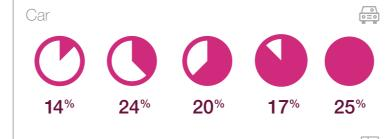
**Dublin Bus routes** serving the campus



#### Journey Times



The estimated average student journey time is approximately 39 minutes, while the average faculty & staff journey times is approximately 37 minutes.













13%



00



40%



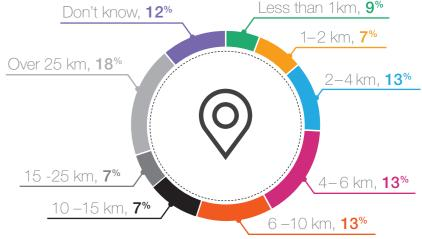






of staff and students have noticed an improvement in parking availability since the introduction of paid parking permits.

# Commuting Distances Don't know, 12%



#### Student Accommodation\*\*











### Gates Used to Access Campus

